

#### Focus o n

# Postpartum Depression

Among Maryland Women Giving Birth 2004-2008

## anuary 2011

"I became very depressed and my doctors did not seem to take my depression seriously. It was all I could do to want to get up in the morning. All these emotional circumstances were beyond my control."

#### **PRAMS** mother



"Postpartum depression was hard for me. I felt scared and alone. I cried a lot. Finally three months later (after treatment), I felt like my old self again."

**PRAMS** mother

Postpartum depression is an affective mood disorder that usually starts within the first two to three months after a woman gives birth. Symptoms include persistent sadness, feelings of worthlessness, inadequacy or guilt, and somatic symptoms, such as headaches and chest pains.

Depression can have far-

reaching consequences for women and their families, including the health and development of their babies.

## **Prevalence of Postpartum Depression**

The 2004 – 2008 Maryland PRAMS survey included the following three questions:

1. Since your new baby was born, how often have you felt down, depressed or hopeless?

Always Often Sometimes Rarely Never

2. Since your new baby was born, how often have you had little interest or little pleasure in doing things?

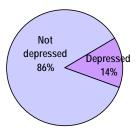
Always Often Sometimes Rarelv Never

3. At any time during your most recent pregnancy or after delivery, did a doctor, nurse or other health care worker talk with you about baby blues or postpartum depression?

For this report, women who reported always or often feeling down, depressed or hopeless; or always or often having little interest or little pleasure in doing things were considered to be depressed. Those who reported sometimes, rarely, or never feeling down, depressed, or hopeless; or sometimes, rarely, or never having little interest or little pleasure in doing things were considered not depressed.

From 2004 - 2008, 14 percent of mothers in Maryland who had recently given birth had postpartum depression (Figure I). Sixty-four percent of mothers reported that a prenatal provider had discussed postpartum depression with them during a visit (data not prenatal shown).

Figure 1. Prevalence of Postpartm Depression Maryland 2004-2008 Births



#### Maryland PRAMS Focus on Postpartum Depression

## Page 2

# **Prevalence of Postpartum Depression**

Depression in the postpartum period varied significantly by age, race, maternal education, and marital status. The level of postpartum depression was highest among mothers who were <20 years of age (21%), Asian (19%), unmarried (19%), and had  $\leq$ 12 years of education (20%) (Figure 1).

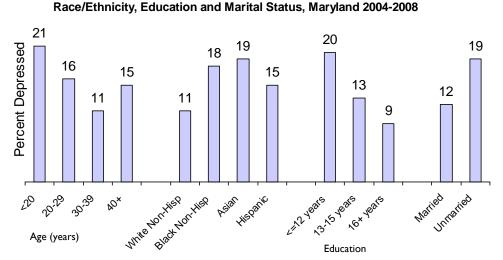


Figure 1. Percent of Women With Postpartum Depression by Age,

## Factors Associated with Postpartum Depression

Table 1. Factors Associated with Postpartum Depression: Before, During and After Pregnancy, Maryland 2004-2008		
Factor	Depressed n=1,202 %	
Before Pregnancy Unintended pregnancy Physical abuse by current or former partner	19 32	
During Pregnancy Initiation of care, 3rd trimester or no care Cigarette smoking, last 3 months Alcohol use, last 3 months, >=1 drink/week* Binge drinking, last 3 months, >=1 episode Physical abuse by current or former partner	31 25 24 37 39	
After Pregnancy Cigarette smoking, currently Infant hospitalized at birth >=6 days Infant died	23 20 45	

The highest rates of postpartum depression were reported by women who stated that their infant died (45%), or that they were physically abused by a current or former partner during the 12 months prior to pregnancy (32%) or during pregnancy (39%). Similarly, 31% of women who initiated prenatal care late (i.e. had their first prenatal care visit in the third trimester or did not have any prenatal care) reported postpartum depression. Women who reported binge drinking (37%), consumption of one or more drinks/week (24%), and smoked cigarettes during the last three months of pregnancy (25%) were depressed postpartum (Table 1).

\*Alcohol use <1 drink/week not shown

### Breastfeeding

Women who had postpartum depression were less likely to breastfeed their infants. Almost 60 percent of women without postpartum depression breastfed their infants for eight or more weeks, compared to 51 percent of women with depression (data not shown).

#### Maryland PRAMS Focus on Postpartum Depression

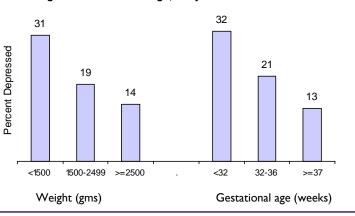
### Stressors

Table 2. Prevalence of Postpartum Depression Among WomenWho Reported Stressors One Year Prior to DeliveryMaryland 2004-2008		enced stressful life events during the	
Factor	Depressed n=1,202 %	twelve-month period preceding delivery were likely to be depressed. The rate of depression	"Please, please educate the health care
Homelessness	30	was highest among	providers about
Separation or Divorce	26	women who were in-	the seriousness of
Job Loss, self or partner	24	volved in a physical fight (40%), spent time in jail	this debilitating illness
Pregnancy, Unwanted by partner	29	or whose partner spent	[postpartum
Unpaid bills	25	time in jail (35%), and	depression] and the effectiveness
Physical fight	40	were homeless (30%) (Table 2).	of proactive
Jail time, self or partner	35		medical care."

## **Birth Outcomes**

Postpartum depression was most prevalent among mothers who delivered very low birth weight (31%, <1500 grams) and premature (32%, <32 weeks) infants. These rates were more than twice as high as mothers of normal birth weight (14%) or term gestation (13%) (Figure 3).

Figure 3. Prevalence of Depression by Infant Birth Weight and Gestational Age, Maryland 2004-2008 Births



"I was taken to the hospital after having my baby for depression so I think this should be a subject doctors need to discuss."

# Summary

Postpartum depression affects a significant proportion of mothers, and has far-reaching consequences for the health of women, as well as the health of their families. Though postpartum depression affects women of all ages, ethnicities, and socioeconomic levels, it is more common among mothers who are young, Asian, Black non-Hispanic, and unmarried. Factors such as an unintended pregnancy, stressful life events before delivery, physical abuse before and during pregnancy, late or no prenatal care, smoking during and after pregnancy, and delivering a low birth weight or premature baby are highly associated with postpartum depression. Knowledge about the factors associated with postpartum depression may help health care providers more effectively target new mothers to ensure that all are screened, diagnosed, and treated. "After my baby was born, the full weight of the depression set in."

#### **PRAMS** Mothers

Page 4

## **PRAMS** Methodology

Data included in this report were collected through the Pregnancy Risk Assessment Monitoring System (PRAMS), a surveillance system established by the Centers for Disease Control and Prevention (CDC) to obtain information about maternal behaviors and experiences that may be associated with adverse pregnancy outcomes.

In Maryland, the collection of PRAMS data is a collaborative effort of the Department

of Health and Mental Hygiene and the CDC. Each month, a sample of 200 Maryland women who have recently delivered live born infants are surveyed by mail or by telephone, and responses are weighted to make the results representative of all Maryland births.

This report is based on the responses of 8,074 Maryland mothers who delivered live born infants between January I, 2004 and December 31, 2008 and were surveyed two to nine months after delivery.

# Limitations of Report

This report has several limitations. First, postpartum depression was not determined through clinical diagnosis, but instead through mothers' reports of feeling down, depressed or hopeless; and having little interest or pleasure in doing things. Selfreport may overestimate or underestimate the true incidence of depression in Maryland. Second, since mothers complete the PRAMS survey between two and four months after delivery, women who completed the survey early may not yet have experienced postpartum depression. Additionally, since this is a retrospective survey there may be recall bias. That is, women who experienced postpartum depression may over-report negative factors, while women who did not experience depression may under-report negative factors. Lastly, this report presents unadjusted associations between risk factors and postpartum depression, and as a result causal relationships cannot be determined.

## Resources

Mental Health Association of Maryland Perinatal Depression Initiative I-800-PPD-MOMS or I-800-773-6667 Www.healthynewmoms.org



Maryland Department of Health and Mental Hygiene Center for Maternal and Child Health • Vital Statistics Administration

Martin O'Malley, Governor; Anthony G. Brown, Lieutenant Governor; John M. Colmers, Secretary

The services and facilities of the Maryland Department of Health and Mental Hygiene (DHMH) are operated on a nondiscriminatory basis. This policy prohibits discrimination on the basis of race, color, sex, or national origin and applies to the provisions of employment and granting of advantages, privileges, and accommodations.

The Department, in compliance with the Americans With Disabilities Act, ensures that qualified individuals with disabilities are given an opportunity to participate in and benefit from DHMH services, programs, benefits, and employment opportunities.

Funding for the publication was provided by the Maryland Department of Health and Mental Hygiene and by the Centers for Disease Control and Prevention (CDC) Cooperative Agreement # UR6/DP-000542 for Pregnancy Risk Assessment Monitoring System (PRAMS). The contents do not necessarily represent the official views of the CDC.



Production Team: Mahua Mandal, MPH<sup>1</sup> Diana Cheng, MD<sup>2</sup>

I. Department of Population, Family, and Reproductive Health, Johns Hopkins Bloomberg School of Public Health 2. Center for Maternal and Child Health, DHMH

For further information, please contact:

Diana Cheng, M.D. PRAMS Project Director Medical Director, Women's Health Center for Maternal and Child Health Maryland Department of Health and Mental Hygiene 201 W. Preston Street, Room 309 Baltimore, MD 21201

> Phone: (410) 767-6713 Fax: (410) 333-5233

> > or visit:

www.marylandprams.org