

Maryland Weekly Influenza Surveillance Activity Report

A summary of influenza surveillance indicators reported to MDH for the week ending December 23, 2017

Prepared by the Infectious Disease Epidemiology and Outbreak Response Bureau Prevention and Health Promotion Administration Maryland Department of Health

The data presented in this document are provisional and subject to change as additional reports are received.

SUMMARY

During the week ending December 23, 2017, influenza-like illness (ILI) intensity in Maryland was MINIMAL and there was WIDESPREAD geographic activity. The proportion of outpatient visits for ILI reported by Sentinel Providers increased. The proportion of outpatient visits for ILI at Maryland Emergency Departments increased slightly. The proportion of MRITS respondents reporting ILI decreased. Clinical laboratories reported an increase in the proportion of specimens testing positive for influenza. Eighty-four specimens tested positive for influenza at the MDH lab. There were 55 influenza-associated hospitalizations. Two respiratory outbreaks were reported to MDH.

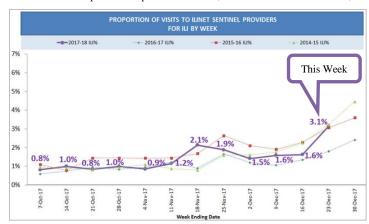
Click here to visit our influenza surveillance web page

ILI Intensity Levels				
✓ Minimal				
Low				
Moderate				
High				

Influenza Geographic Activity		
No Activity		
Sporadic		
Local		
Regional		
✓ Widespread		

ILINet Sentinel Providers

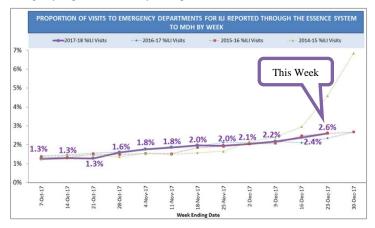
Seventeen sentinel providers reported a total of 4,703 visits this week. Of those, 148 (3.1%) were visits for ILI. This is above the Maryland baseline of 2.0%.



ILI Visits To Sentinel Providers By Age Group	This Week Number (%)	Last Week Number (%)	Season Number (%)
Age 0-4	30 (20%)	24 (21%)	339 (28%)
Age 5-24	58 (39%)	54 (48%)	463 (39%)
Age 25-49	33 (22%)	19 (17%)	232 (19%)
Age 50-64	15 (10%)	12 (11%)	103 (9%)
Age ≥ 65	12 (8%)	4 (4%)	54 (5%)
Total	148 (100%)	113 (100%)	1,191 (100%)

Visits to Emergency Departments for ILI

Emergency Departments in Maryland reported a total of 41,650 visits this week through the ESSENCE surveillance system. Of those, 1,083 (2.6%) were visits for ILI.



ILI Visits To Emergency Departments By Age Group	This Week Number (%)	Last Week Number (%)	Season Number (%)
Age 0-4	348 (32%)	380 (37%)	3,354 (35%)
Age 5-24	267 (25%)	258 (25%)	2,376 (25%)
Age 25-49	248 (23%)	211 (21%)	2,164 (23%)
Age 50-64	125 (12%)	105 (10%)	944 (10%)
Age ≥ 65	95 (9%)	74 (7%)	664 (7%)
Total	1,083 (100%)	1,028 (100%)	9,502 (100%)

Neighboring states' influenza information:

Delaware http://dhss.delaware.gov/dph/epi/influenzahome.html

District of Columbia http://doh.dc.gov/service/influenza

Pennsylvania http://www.health.pa.gov/My%20Health/Diseases%20and%20Conditions/I-L/Pages/Influenza.aspx#.V-LtaPkrJD8

Virginia http://www.vdh.virginia.gov/epidemiology/influenza-flu-in-virginia/influenza-surveillance/

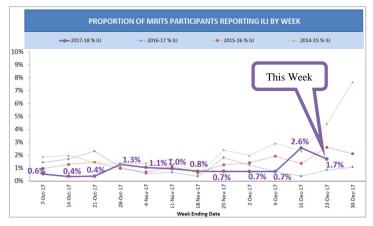
West Virginia http://dhhr.wv.gov/oeps/disease/flu/Pages/fluSurveillance.aspx

Maryland Weekly Influenza Surveillance Activity Report

A summary of influenza surveillance indicators reported to MDH for the week ending December 23, 2017

Community-based Influenza Surveillance (MRITS)

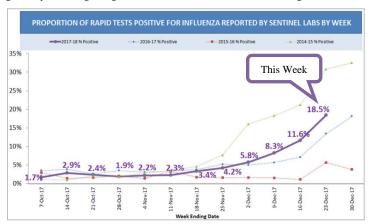
MRITS is the Maryland Resident Influenza Tracking System, a weekly survey for influenza-like illness (ILI). A total of 469 residents responded to the MRITS survey this week. Of those, 8 (1.7%) reported having ILI and missing 19 cumulative days of regular daily activities.



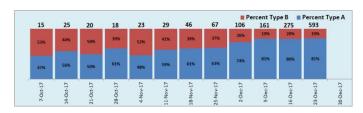
MRITS Respondents Reporting ILI By Age Group	This Week Number (%)	Last Week Number (%)	Season Number (%)
Age 0-4		-	3 (5%)
Age 5-24	5 (63%)	5 (36%)	23 (37%)
Age 25-49	3 (38%)	7 (50%)	15 (24%)
Age 50-64		2 (14%)	17 (27%)
Age ≥ 65		-	5 (8%)
Total	8 (100%)	14 (100%)	63 (100%)

Clinical Laboratory Influenza Testing

There were 50 clinical laboratories reporting 3,211 influenza diagnostic tests, mostly rapid influenza diagnostic tests (RIDTs). Of those, 593 (18.5%) were positive for influenza. Of those testing positive, 481 (81%) were influenza Type A and 112 (19%) were influenza Type B. The reliability of RIDTs depends largely on the conditions under which they are used. False-positive (and true-negative) results are more likely to occur when the disease prevalence in the community is low, which is generally at the beginning and end of the influenza season and during the summer.

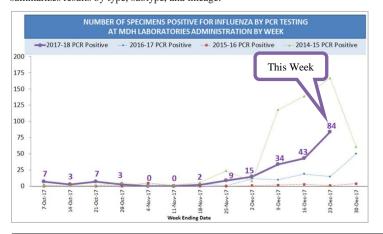


Positive Rapid Flu Tests by Type	This Week Number (%)	Last Week Number (%)	Season Number (%)
Type A	481 (81%)	221 (80%)	1,050 (76%)
Туре В	112 (19%)	54 (20%)	328 (24%)
Total	593 (100%)	275 (100%)	1,378 (100%)



State Laboratories Administration Influenza Testing

The MDH Laboratories Administration performed a total of 196 PCR tests for influenza and 84 (42.9%) were positive for influenza. Of those testing positive, 71 (84.5%) were positive for Type A (H3), 11 (13.1%) were positive for Type A (H1), and 2 (2.4%) were positive for Type B (Yamagata). PCR testing is more reliable than RIDT. The MDH testing identifies subtypes of influenza A and lineages of influenza B, information that is not available from the RIDT results. The table below summarizes results by type, subtype, and lineage.



Positive PCR Tests by Type (Subtype)	This Week Number (%)	Last Week Number (%)	Season Number (%)
Type A (H1)	11 (13%)	3 (7%)	22 (11%)
Type A (H3)	71 (85%)	37 (86%)	170 (82%)
Type B (Victoria)		1	-
Type B (Yamagata)	2 (2%)	3 (7%)	12 (6%)
Type A (H3N2v)			3 (1%)
Total	84 (100%)	43 (100%)	207 (100%)

Where to get an influenza vaccination

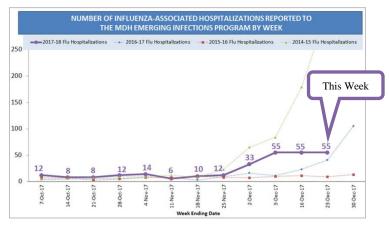
Interested in getting a flu vaccine for the 2017-18 influenza season? Go to https://phpa.health.maryland.gov/influenza/Pages/getvaccinated.aspx and click on your county/city of residence. You will be redirected to your local health department website for local information on where to get your flu vaccine.

Maryland Weekly Influenza Surveillance Activity Report

A summary of influenza surveillance indicators reported to MDH for the week ending December 23, 2017

Influenza-associated Hospitalizations

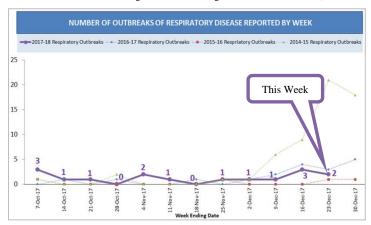
A total of 55 influenza-associated hospitalizations were reported this week. (A person with an overnight hospital stay along with a positive influenza test of any kind, e.g., RIDT or PCR, is considered an "influenza-associated hospitalization" for purposes of influenza surveillance.)



Influenza- Associated Hospitalizations by Age Group	This Week Number (%)	Last Week Number (%)	Season Number (%)
Age 0-4	4 (7%)	7 (13%)	26 (9%)
Age 5-17	1 (2%)	4 (7%)	11 (4%)
Age 18-24	1 (2%)	2 (4%)	7 (3%)
Age 25-49	5 (9%)	7 (13%)	39 (14%)
Age 50-64	16 (29%)	15 (27%)	68 (24%)
Age ≥ 65	28 (51%)	20 (36%)	129 (46%)
Total	55 (100%)	55 (100%)	280 (100%)

Outbreaks of Respiratory Disease

There were two respiratory outbreaks reported to MDH this week. (Disease outbreaks of any kind are reportable in Maryland. Respiratory outbreaks may be reclassified once a causative agent is detected, e.g., from ILI to influenza.)



Respiratory Outbreaks by Type	This Week Number (%)	Last Week Number (%)	Season Number (%)
Influenza	2 (100%)		6 (38%)
Influenza-like Illness		3 (100%)	6 (38%)
Pneumonia			4 (25%)
Other Respiratory			
Total	2 (100%)	3 (100%)	16 (100%)

National Influenza Surveillance (CDC)

During week 51 (December 17-23, 2017), influenza activity increased sharply in the United States.

- Viral Surveillance: The most frequently identified influenza virus subtype reported by public health laboratories during week 51 was influenza A(H3). The
 percentage of respiratory specimens testing positive for influenza in clinical laboratories increased.
- Pneumonia and Influenza Mortality: The proportion of deaths attributed to pneumonia and influenza (P&I) was below the system-specific epidemic threshold in the National Center for Health Statistics (NCHS) Mortality Surveillance System.
- Influenza-associated Pediatric Deaths: Three influenza-associated pediatric deaths were reported.
- Influenza-associated Hospitalizations: A cumulative rate of 8.7 laboratory-confirmed influenza-associated hospitalizations per 100,000 population was reported.
- Outpatient Illness Surveillance: The proportion of outpatient visits for influenza-like illness (ILI) was 5.0%, which is above the national baseline of 2.2%. All 10 regions reported ILI at or above region-specific baseline levels. Twenty-one states experienced high ILI activity; New York City and five states experienced moderate ILI activity; eight states experienced low ILI activity; 14 states experienced minimal ILI activity; and the District of Columbia, Puerto Rico and two states had insufficient data.
- Geographic Spread of Influenza: The geographic spread of influenza in 36 states was reported as widespread; Puerto Rico and 13 states reported regional activity; one state reported local activity; and the District of Columbia, the U.S. Virgin Islands, and Guam did not report.

