

University of Maryland Marlene and Stewart Greenebaum Comprehensive Cancer Center Kevin J. Cullen, MD, Director





FOCUSED ULTRASOUND NEUROSURGERY

Graeme F. Woodworth, MD, FACS

Associate Professor, Neurosurgery
Diagnostic Radiology Nuclear Medicine,
Anatomy Neurobiology

Director Of The Brain Tumor Treatment & Research Center







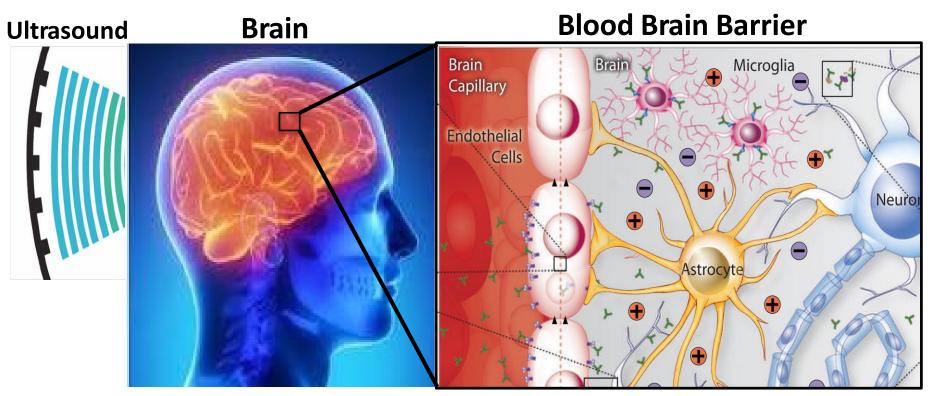
Bench to Bedside and Back Preclinical and Clinical Systems







Focused Blood Brain Barrier Disruption



Science: Trans.Med. 2012

https://www.youtube.com/watch?v=pjokJqnzjx8

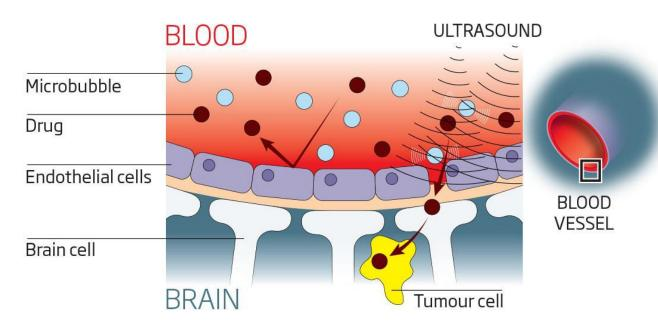




Focused opening of the Blood Brain Barrier Disruption offers hope to improve drug delivery and treatment of brain tumors

A real breakthrough

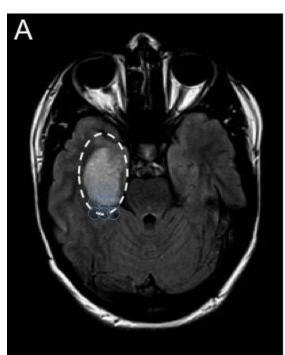
Microbubbles injected into the blood and then vibrated by ultrasound can force apart the protective endothelial cells that line the blood vessels in the brain. This enables drugs targeting tumour cells to breach the blood-brain barrier

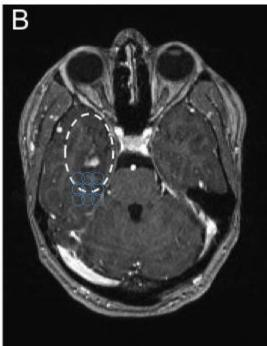




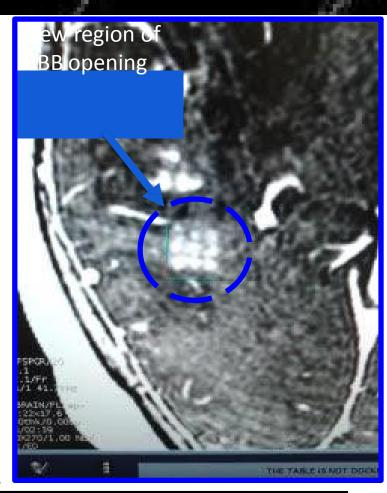


MR-guided Focused Ultrasound: Clinical Potential





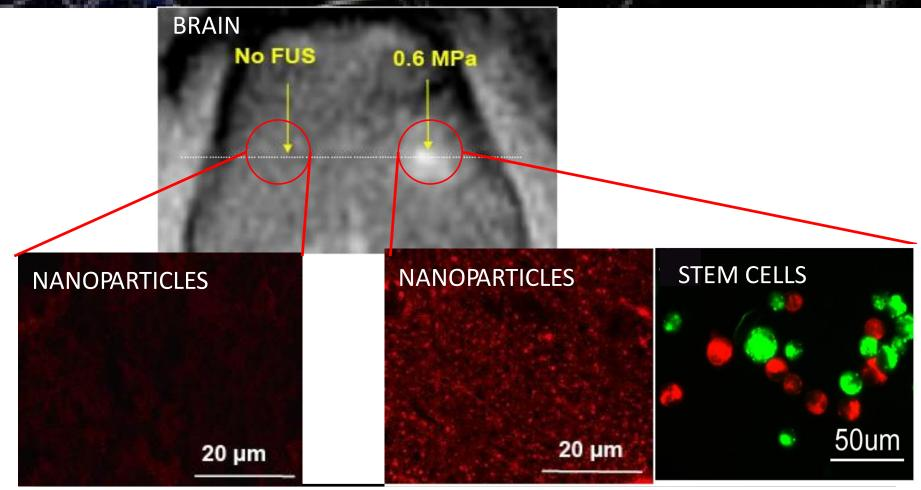
Courtesy of Utoronto
Clinicaltrials.gov NCT02343991







MR-guided Focused Ultrasound: Clinical Potential

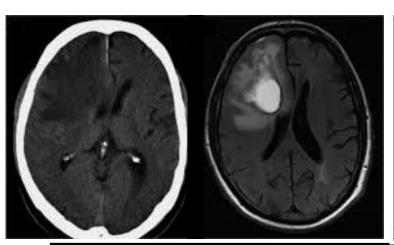


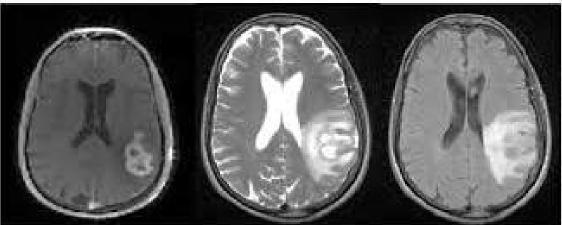




University of Maryland FUS-BBBD Clinical Trial: POTENTIAL PATIENTS

ANY Patient with a <u>non-enhancing</u> component of a GBM undergoing <u>standard</u> neurosurgery

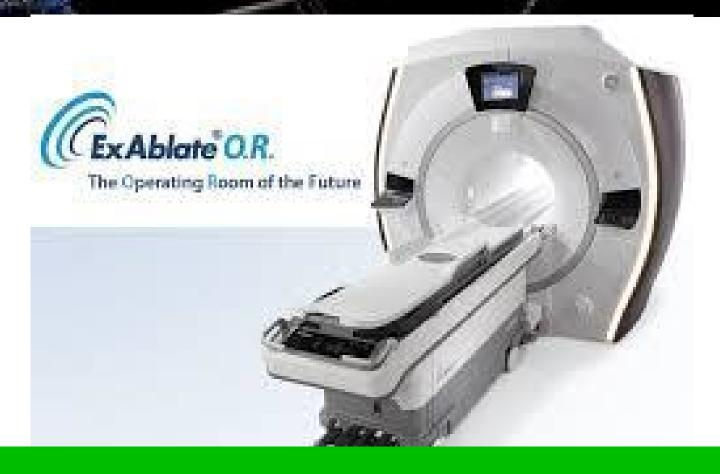








FOCUSED ULTRASOUND NEUROSURGERY



Ultrasound-enhanced
NEUROSURGICAL INTERVENTIONS



Thank you

Howard Eisenberg David Hersh Victor Frenkel **Pavlos Anastasaidis** Elias Melhem Rao Gullapalli Dheeraj Gandhi Paul Fishman Charlene Aldrich **Anthony Kim** Jeff Winkles Joe Kao Dirk Mayer

David Schreibman
Doug Martz

Nadir Alikacem Eyal Zadacario











