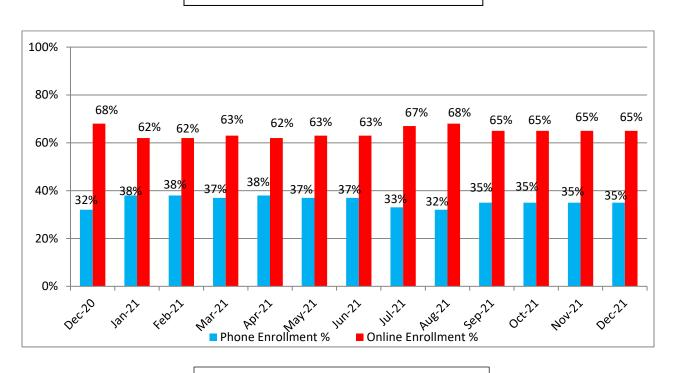
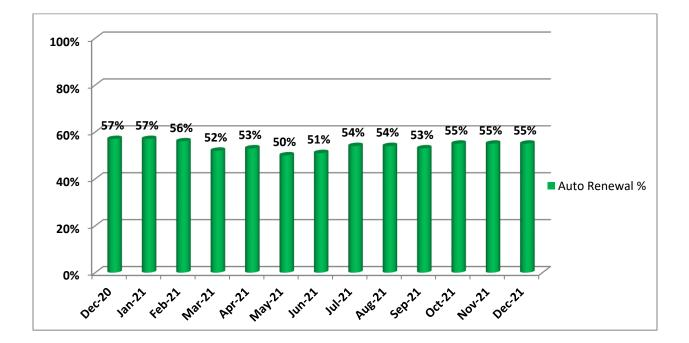


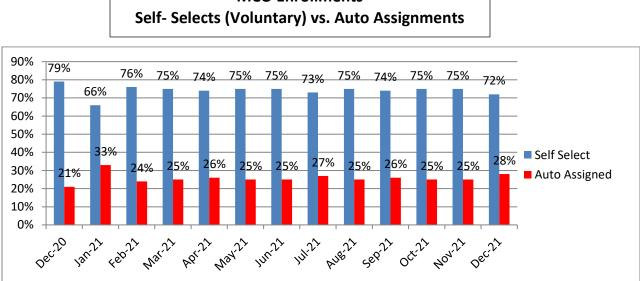
MEDICAID ENROLLMENT





HBX AUTO RENEWAL RATE





MCO Enrollments

PARIS Total Match Data

	CARES	МНС	E&E	
Month	(Non-MAGI)	(MAGI)	(LTC)	Total
Dec 2017	1,319	15,465	N/A	16,784
Mar 2018	1,958	14,186	N/A	16,144
Jun 2018	1,359	9,954	N/A	13,773
Sept 2018	1,911	9,273	30	11,214
Dec 2018	1,272	9,471	727	11,470
Mar 2019	2,137	8,911	135	11,183
June 2019	1,322	8,741	818	10,881
Sept 2019	1,318	8,375	765	10,458
Dec 2019	1,457	7,900	164	9,521
Mar 2020	1,716	9 <i>,</i> 827	245	11,788
June 2020	1,966	15 <i>,</i> 079*	278	17,323
Sept 2020	2,295	16,247*	312	18,854
Dec 2020 (Jan 2021)	1,480	13,361*	67	14,908
March 2021	2,641	22 <i>,</i> 934*	652**	26,227
June 2021	1,119	15,117*	537**	16,773
Sept 2021	766	26,017*	761**	27,544
Dec 2021				Data in process

*This is a higher than usual number because of the COVID-19 policy to not close cases unless we can verify they are out of state. Many of the PARIS matches researched and handled from March and June were still awaiting verifications and therefore cannot be closed. MDH and the LHDs have implemented an outreach project to complete action needed via telephone calls.

**Beginning in March 2021, E&E PARIS alerts include both LTC statewide and ABD Medicaid for LDSS that migrated from CARES to E&E.

MEDICAID REDET SCHEDULE BY MONTH AND SYSTEM

2022

PLEASE NOTE: INFORMATION IS NOT CURRENTLY AVAILABLE- DATA TO BE FURNISHED AT LATER DATE

REDET EXTENSION DATA

	l														
		ALL RENEW	VALS FOR MAGI MEDICAID (Application Count)				MANUAL RENEWALS FOR MAGI MEDICAID (Consumer Count)								
		Total			Manual		Renewal Consumers Whose Eligibility Was				Additional Consumers Extended after a				
		Renewals	Auto Ren	newals	Renewals		Extended (due to no renewal completed or				Change Report Outside of Renewal Month				
		As of original													
		renewal	As of original renewal		As of original		As of original renewal				As of original renewal				
Renewal	Scheduled	month	month		renewal month		month		Updated*		month		Updated*		
Year	Renewal Month	All	All		All		All	MCO	All	MCO	All	MCO	All	MCO	
2021	Jan	46,661	26,628	57%	20,033	43%	23,350	NA	12,250	10,176	2,169	NA	2,584	2,225	
	Feb	48,609	27,357	56%	21,252	44%	27,013	NA	19,623	16,611	2,521	NA	2,848	2,505	
	Mar	46,687	24,391	52%	22,296	48%	21,395	NA	15,087	12,791	2,678	NA	3,130	2,680	
	Apr	37,192	21,125	56%	16,067	44%	17,923	NA	13,289	11,749	2,126	NA	2,490	2,137	
	May*	40,972	22,333	55%	18,639	45%	17,892	NA	13,804	12,271	3,379	NA	3,447	2,888	
	Jun*	43,375	22,007	51%	21,368	49%	19,165	16,979	15,003	13,466	4,301	3,555	4,363	3,776	
	July*	47,785	25,628	54%	22,157	46%	19,876	18,107	16,063	14,455	4,851	4,123	4,769	4,121	
	Aug*	45,033	24,210	54%	20,823	46%	18,896	17,133	15,770	14,201	3,738	3,210	3,888	3,389	
	Sep*	44,341	23,654	53%	20,687	47%	17,936	16,359	15,691	14,228	3,943	3,417	3,977	3,467	
	Oct*	47,202	25,982	55%	21,220	45%	17,913	16,235	15,631	14,097	4,410	3,765	4,591	3,940	
	Nov*	56,696	31,728	56%	24,968	44%	21,683	19,091	19,031	16,802	5,634	4,743	5,820	4,998	
	Dec*	52,813	28,023	53%	24,790	47%	19,144	16,918	19,144	16,918	6,424	5,499	6,424	5,499	
	Total	557,366	303,066	54%	254,300	46%	242,186	120,822	190,386	167,765	46,174	28,312	48,331	41,625	

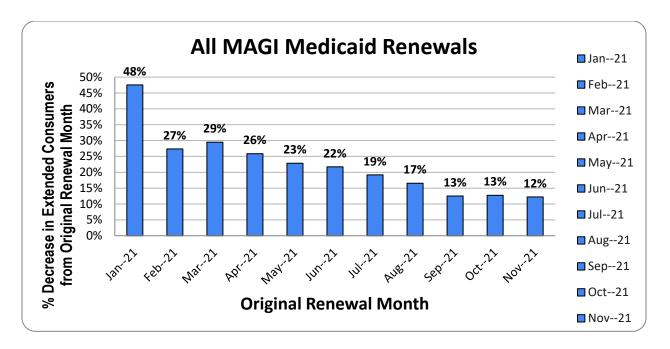
Source: Maryland Health Benefit Exchange

NA=not available

* For the months of Mar through Dec 2021, renewals with past redet dates that have been retried and successully autorenewed have been removed from the data. Updated: 2/1/22 for Dec 2021 data

Definitions: MAGI = Modified Adjusted Gross Income, includes families with children, childless adults under age 65, etc.

Auto Renewals = CMS allows states to conduct auto-renewals, which means MHBE can use external data sources to confirm the eligibility criteria for Manual Renewals = Consumers who could not be confirmed for eligibility using external data sources and were contacted by email and/or postal mail to



ELIGIBILITY AND ENROLLMENT UPDATE- FEBRUARY 3, 2022