Hist	oanic	Data	High	lights

Population and Health Disparities Data Highlights for Hispanics in Maryland

Office of Minority Health and Health Disparities Maryland Department of Health and Mental Hygiene

September 17, 2008

Prepared by the Office of Minority Health and Health Disparities on Sept 17 08 201 W. Preston Street, Room 500, Baltimore, MD 21201 Phone: 410-767-7117 Fax: 410-333-5100

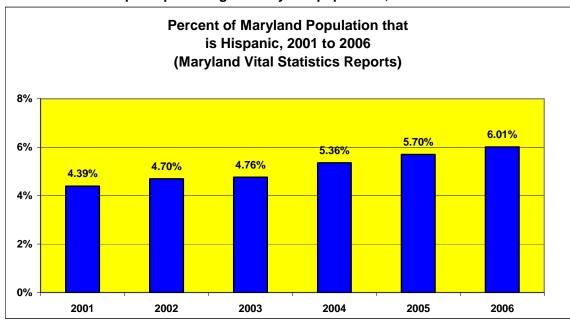
Maryland Population, July 1 2006, by Race and Ethnicity

(2006 Maryland Vital Statistics Annual Report)

Race	All Ethnicity		Non-Hispanic		Hispanic	
White	3,610,808	64.3%	3,315,487	59.04%	295,321	5.3%
Non-White	2,004,919	35.7%	1,962,899	34.95%	42,020	0.7%
Black Asian/Pac Isle American Indian	1,688,378 295,178 21,363	30.1% 5.3% 0.4%				
MD Total	5,615,727	100%	5,278,386	93.99%	337,341	6.0%

All percents are percentage of the total Maryland population.

Trend in Hispanic percentage of Maryland population, 2001 to 2006



In the five years between 2001 and 2006 the overall Maryland population increased
Prepared by the Office of Minority Health and Health Disparities on Sept 17 08
201 W. Preston Street, Room 500, Baltimore, MD 21201
Phone: 410-767-7117 Fax: 410-333-5100

by 4.3%, while the Maryland Hispanic population increased by 42.8%.

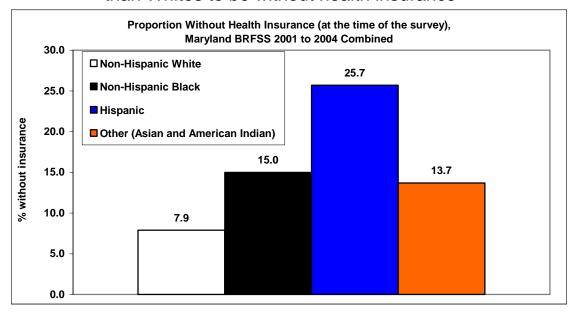
Estimated Maryland Hispanic Population by Region and Political Subdivision, July 1, 2006

	All masses	Hieronia	% of jurisdiction	% of Maryland Hispanic
	All races	Hispanic	that is Hispanic	Pop that lives in the Jurisdiction
MARYLAND	<u>5,615,727</u>	<u>337,341</u>	<u>6.01%</u>	100.00%
NORTHWEST AREA	469,376	15,342	3.27%	4.55%
GARRETT	29,859	144	0.48%	0.04%
ALLEGANY	72,831	685	0.94%	0.20%
WASHINGTON	143,748	2,976	2.07%	0.88%
FREDERICK	222,938	11,537	5.17%	3.42%
BALTIMORE METRO AREA	2,612,164	75,450	2.89%	22.37%
BALTIMORE CITY	631,366	1,500	0.24%	0.44%
BALTIMORE COUNTY	787,384	21,004	2.67%	6.23%
ANNE ARUNDEL	509,300	19,052	3.74%	5.65%
CARROLL	170,260	2,787	1.64%	0.83%
HOWARD	272,452	11,705	4.30%	3.47%
HARFORD	241,402	5,902	2.44%	1.75%
NATIONAL CAPITAL AREA	1,773,446	226,944	12.80%	67.27%
MONTGOMERY	932,131	128,365	13.77%	38.05%
PRINCE GEORGE'S	842,315	98,579	11.70%	29.22%
SOUTHERN AREA	328,074	8,907	2.71%	2.64%
CALVERT	88,804	1,905	2.15%	0.56%
CHARLES	140,416	4,600	3.28%	1.36%
ST MARY'S	98,854	2,402	2.43%	0.71%
EASTERN SHORE AREA	432,667	10,698	2.47%	3.17%
CECIL	99,506	2,060	2.07%	0.61%
KENT	19,983	707	3.54%	0.21%
QUEEN ANNE'S	46,241	762	1.65%	0.23%
CAROLINE	32,617	1,329	4.07%	0.39%
TALBOT	36,062	966	2.68%	0.29%
DORCHESTER	31,631	593	1.87%	0.18%
WICOMICO	91,987	2,816	3.06%	0.83%
SOMERSET	25,774	484	1.88%	0.14%
WORCESTER	48,866	981	2.01%	0.29%

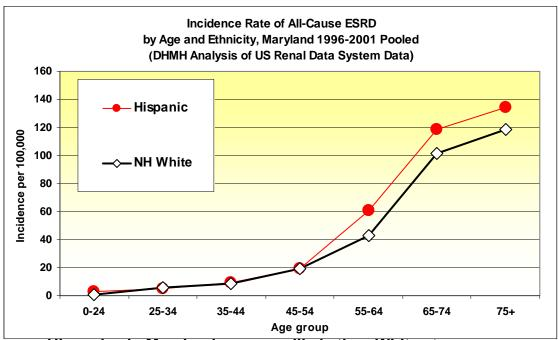
Hispanics in Maryland are almost four times more likely

Prepared by the Office of Minority Health and Health Disparities on Sept 17 08 201 W. Preston Street, Room 500, Baltimore, MD 21201 Phone: 410-767-7117 Fax: 410-333-5100

than Whites to be without health insurance



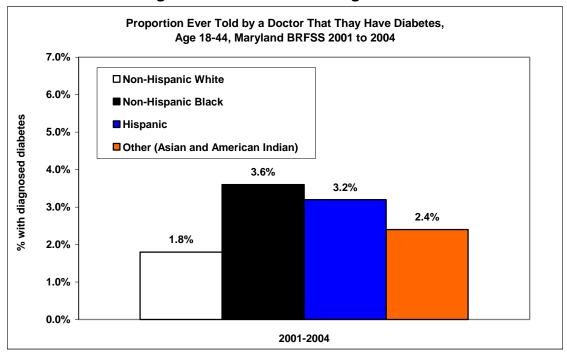
Hispanics have a 20% to 30% higher rate of new cases of End-Stage Renal Disease (kidney disease), than Non- Hispanic Whites in the age groups older than 54 years of age.



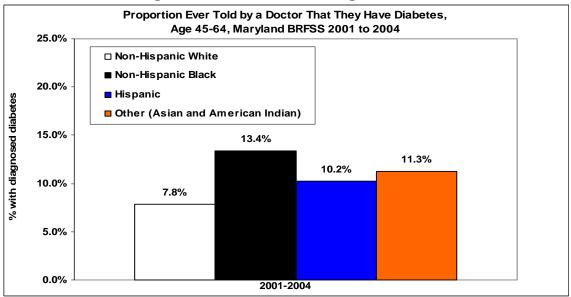
Hispanics in Maryland are more likely than Whites to

Prepared by the Office of Minority Health and Health Disparities on Sept 17 08 201 W. Preston Street, Room 500, Baltimore, MD 21201 Phone: 410-767-7117 Fax: 410-333-5100

have been diagnosed with diabetes at ages 18-44



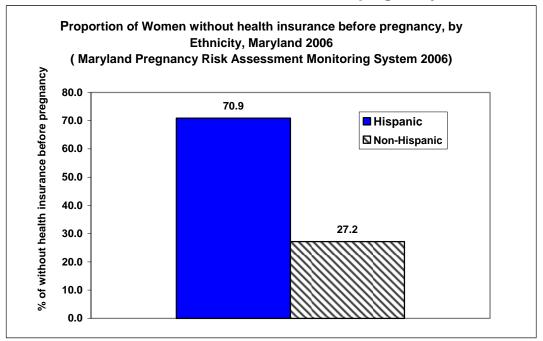
Hispanics in Maryland are more likely than Whites to have been diagnosed with diabetes at ages 45-64



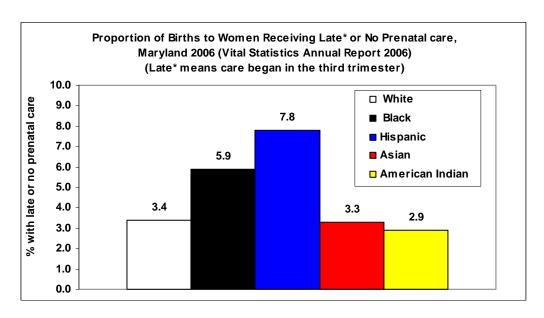
Hispanic Women in Maryland are more likely than Non Hispanic

Prepared by the Office of Minority Health and Health Disparities on Sept 17 08 201 W. Preston Street, Room 500, Baltimore, MD 21201 Phone: 410-767-7117 Fax: 410-333-5100

women to be without health insurance before pregnancy



Hispanics women in Maryland are more likely than Whites to receive late or no prenatal care



Prepared by the Office of Minority Health and Health Disparities on Sept 17 08 201 W. Preston Street, Room 500, Baltimore, MD 21201 Phone: 410-767-7117 Fax: 410-333-5100